ADVISORY BOARD AGENDA - July 29, 2021

- 1. Welcome & Open Remarks
 - a) Reinstituting of in-person OHS Advisory Board Meetings
 - A) DECISION ISSUES
 - a) Approval of Advisory Board Minutes 5.20.21
 - b) Approval of CoC priorities for HUD Bonus Projects
 - B) PIT Update
 - C) Seasonal Shelter Planning
 - D) COVID Recovery Update
 - a) Shelter Recovery Efforts
 - b) Testing/Vaccination Schedule
 - c) Eviction Diversion Efforts
 - d) Right to Counsel
 - e) GCCRF Update
 - E) CMHA Mobility & Housing Vouchers
 - F) Emergency Rental Assistance Update (CHN)
 - G) ARP Update
 - H) Dedicated Case Management/Workforce Development
 - I) Race Equity
 - a) A Place 4 Me Race Equity Strategy Session
 - J) Initiative Reports (See handouts)
 - a) Ending Youth Homelessness (EYH)
 - b) Ending Veteran Homelessness (EVH)
 - c) RRH
 - d) Unsheltered Report

PLEASE NOTE THE OHS ADVISORY BOARD 2021 MEETING DATES:

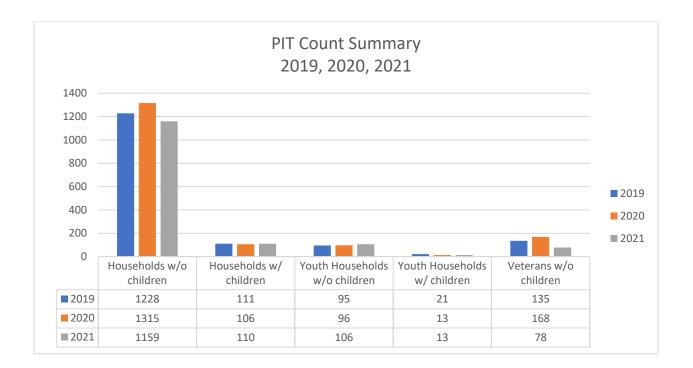
Calendar for 2021

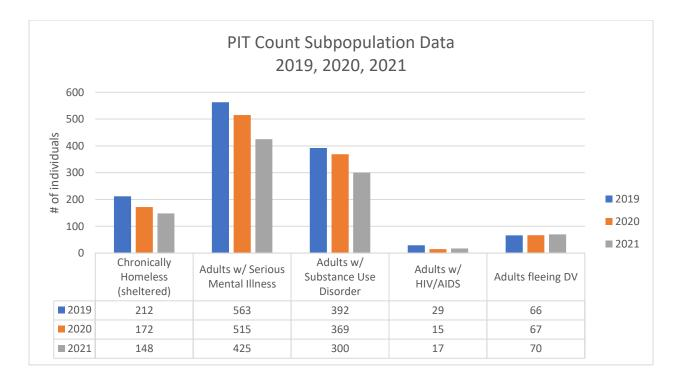
OHS Advisory Board Meetings: January 21st; March 18th; May 20th; July 29th; September 16th; November 18th

Executive Committee Meetings: January 19th; Special February Board Meeting TBD, March 9th; May 11th; July 20th; September 14th; November 9th

2019, 2020, & 2021 Point-In-Time Counts For Cuyahoga County					
	Shelter	TH	Safe Haven	Unsheltered	Total
2021 w/o Children	1080	50	29	0	1159
2020 w/o Children	1114	60	32	109	1315
2019 w/o Children	1019	63	40	106	1228
	Shelter	TH	Safe Haven	Unsheltered	Total
2021 HH w/ Children	108	2	0	0	110
2020 HH w/ Children	105	1	0	0	106
2019 HH w/ Children	111	0	0	0	111
	Shelter	TH	Safe Haven	Unsheltered	Total
2021 HH w/ only Children	2	9	0	0	11
	Shelter	TH	Safe Haven	Unsheltered	Total
2021 Youth w/o Children	80	25	1	0	106
2020 Youth w/o Children	74	17	0	5	96
2019 Youth w/o Children	76	1	0	18	95
	Shelter	TH	Safe Haven	Unsheltered	Total
2021 Youth HH w/ Children	11	2	0	0	13
2020 Youth HH w/ Children	12	1	0	0	13
2019 Youth HH w/ Children	21	0	0	0	21
	Shelter	TH	Safe Haven	Unsheltered	Total
2021 Veterans w/o Children	31	34	13	0	78
2020 Veterans w/o Children	104	51	13	0	168
2019 Veterans w/o Children	52	61	22	0	135

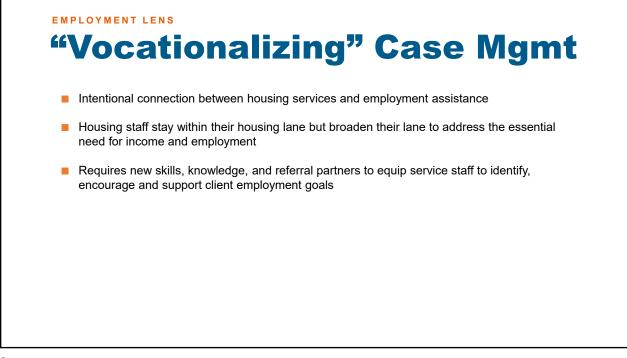
Subpopulations	2019	2020	2021
Chronically Homeless (sheltered)	212	172	148
Adults w/ Serious Mental Illness	563	515	425
Adults w/ Substance Use Disorder	392	369	300
Adults w/ HIV/AIDS	29	15	17
Adults fleeing DV	66	67	70



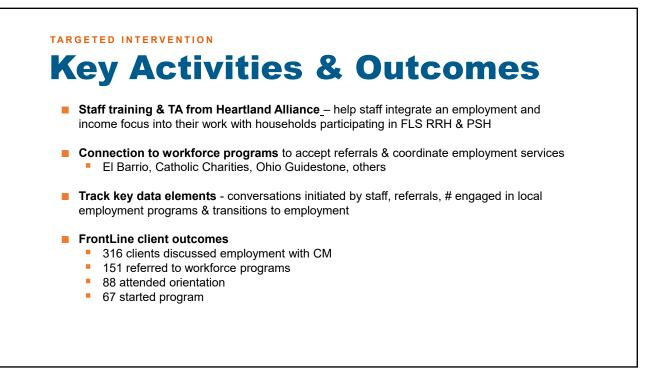




<section-header><section-header><section-header><section-header><section-header><section-header><section-header><section-header>



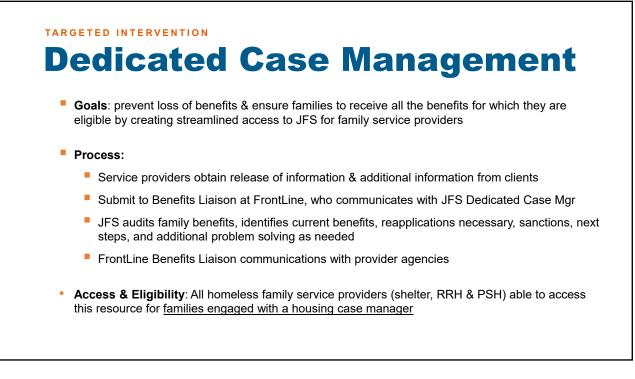


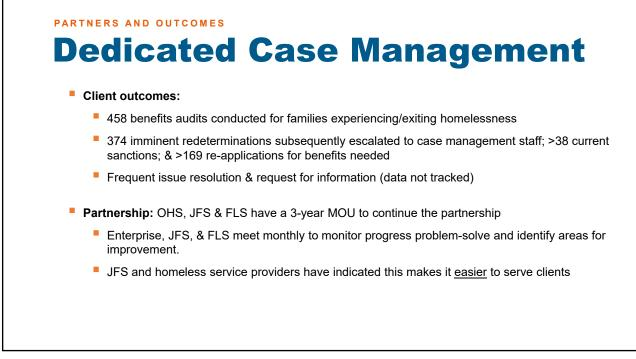


SYSTEMS CHANGE

Looking Forward

- Cross-system steering committee convened to create and implement plans to bridge siloed systems with input from those directly impacted
- Heartland Alliance consulting with Enterprise, identify best practices from peer cities like Detroit & Pittsburgh to utilize in Cuyahoga
- Benefits to CoC: Stronger connections to workforce system will improve client outcomes at exit and increase NoFA scoring



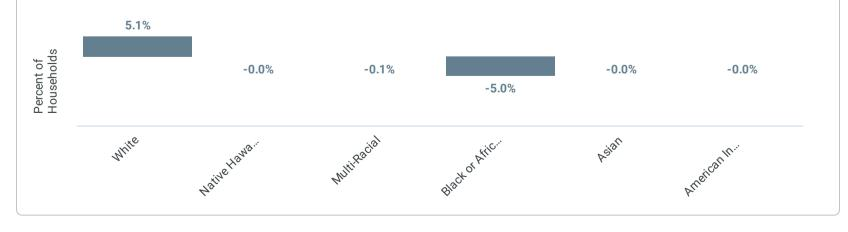


Race Outcomes Equity and Distribution

Reporting Period is in the last 12 complete months



Difference Between Positive Housing Outcome and Enrollments in PH





Racial Distribution

Experience of ELI Poverty

Based on Area Median Income - Extremely Low Income (<30% of AMI)

71%	0%
Percent of Households	
 Native Hawaiian or Other Pacific Islander Black or African American American Indian or Alaska Native 	
 Native Hawaiian or Other Pacific Islander Black or African American 	

Experience of Homelessness

Based on Enrollment in Emergency Shelter, Safe Haven, or Street Outreach

70%)%

Enrollment in PH program

Based on enrollment in any permanent housing program

76%	0%

Positive Housing Outcome

Moved-in and still enrolled OR Exited Housed

Federal Benchmarks Generation Tool Ver. 2.2 11/01/2018

Number of Veterans experiencing homelessness as of end date of report:	To Use: Enter an "End Date" and click "Calculate Benchmarks" for results. See Instructions tab for further guidance.	90 day look-back period:	Start Date End Date 4/3/2021 7/2/2021	Calcula Benchma			
-	A. Have you ended chronic and long-term homelessness among Veterans in your community? Target: Zero chronic and long-term homeless Veterans as of date of review, with exceptions indicated below. Data Point						
	g-term homeless Veterans who are not in permanen	•		13	A1		
Exempted Group One	Exempted Group One Total number of chronic and long-term homeless Veterans who have been offered, but not yet accepted a PH intervention offer and where the last PH intervention offer was within 14 days of the end of the 90 day look-back period: 8			A2			
Exempted Group Two	Total number of chronic and long-term homeless Veterans who have been offered a PH intervention, but have chosen to enter service-intensive transitional housing in order to appropriately address a clinical need, prior to entering a 6			A3			
Exempted Group Three	Total number of chronic and long-term homeless Veterans who have accepted a PH intervention offer, but not yet entered permanent housing and where the first acceptance of a PH intervention offer occurred during the 90 day look-back period:			A4			
Total Chronic and Long-Term Homeless Veterans - Total Number of Veterans in Exempted Groups 1, 2 and 3 = 2							
Benchmark A achieved? No							
	k access to permanent housing? laced in PH in last 90 days, excluding exceptions indi 90 days.	icated below, the average time fron	n date of identification to date	of PH			

Total number of <u>Veterans</u> who moved into permanent housing	30	B1
- Exemption Group 2: Do NOT include people who were offered a permanent housing intervention but chose to enter a service-intensive transitional housing project orior to entering a permanent housing destination. Number of Veterans offered PH intervention, but declined the offer and chose TH prior to PH destination:	13	B2
Fotal <u>net</u> number of Veterans who moved into permanent housing (B1 - B2):	17	В3
Total number of <u>days</u> it takes for all Veterans who become homeless to enter permanent housing - Days between date of identification to PH move-in for all Vet PH exiters. <u>Exemption Group 1:</u> For any Veteran who was identified and offered a permanent housing ntervention, but did not initially accept the offer, include only the time from when they accepted the intervention until they moved into housing. Total days:	, 1822	В4
Total Number of Days ÷ by Total Number of Veterans =	107	
Benchmark B achieved?	No	

C. Does the community have sufficient permanent housing capacity? Target: In the last 90 days, the total number of homeless Veterans moving in to permanent housing is greater than or equal to the total identified homeless Veterans.	number of new	ly	
The total number of Veterans exiting homelessness to permanent housing:		30	C1
The total number of newly Identified homeless Veterans:		52	C2
Benchmark C a	chieved?	No	

D.	D. Is the community committed to Housing First and provides service-intensive transitional housing to Veterans			
	experiencing homelessness only in limited instances? Target: In the last 90 days, the total number of homeless Veterans entering service-intensive transitional housing is less than the total number of newly identified homeless Veterans.			
	The total number of Veterans entering service-intensive transitional housing:	19	D1	
	The total number of newly Identified homeless Veterans:	52	D2	
	Benchmark D achieved?		D1 must be significantly below D2	